




Dimensions





High-Transparency LED Solutions

Now you see it, now you don't

The Vanish series of LED panels offer a high-transparency LED solution for in- and outdoor applications. With a transparency up to 62%, the Vanish LED panels offer outstanding performance through their high-brightness and excellent viewing angles.









Easy maintenance through modular design



High Brightness LED






Curved configuration possible

Fit for outdoor use (IP65) - V8T only




Create Unique Visual Experiences

Capture the audience's attendance and create unforgettable experiences using its excellent video performance. Your visuals will be enhanced through the 14-bit grayscales and excellent wide viewing angles.




Easy Handling

The smart and extremely light-weight structure of the panel frames makes them fast and easy to assemble, supporting quick installation. With the ability to build flat as well as curved video walls, the creative applications are manifold.







Modular Design

The Vanish panels are easy to maintain due to its modular design. The modular power box and LED PBC make repair and replacement of spare parts easy and cost-effective. The modular PCB helps to control the flatness compare with the side emitting LED PCB strip. The side locks guarantee and road-proof installation of the panels and frames.

Specifications

Vanish	V5S	V8S	V8T
Pixel Pitch	5.68mm	8.9mm	8.9mm
Max Brightness Calibrated	2000nits	3500nits	4000nits
Panel Dimension	1000mm x 1000mm x 67mm 39.4" x 39.4" x 2.6"	1000mm x 1000mm x 67mm 39.4" x 39.4" x 2.6"	1000mm x 1000mm x 95mm 39.4" x 39.4" x 3.74"
Panel Resolution (H x V)	176 x 176	112 x 112	112 x 112
Panel Weight	10.78kg; 23.76lbs	9.4kg; 20.46lbs	18kg; 39.68lbs
Power Consumption Max / Average	420W / 210W	440W / 220W	480W / 240W
BTU Max / Average	1430 / 660	1480 / 680	1640 / 750
Transparency	35%	62%	50%
Serviceability	Front	Front	Rear
Curving (Concave & Convex)	Concave 10°~Convex 10°	Concave 10°-Convex 10°	Concave 10°-Convex 10°(optional)
Max. Hanging (panels)	10*1	10*1	22
Max. Stacking (panels)	6	6	6
LED Configuration	SMD 1515 Black	SMD 1515 White	SMD 1515 White
Viewing Angle Horizontal	160°	160°	160°
Viewing Angle Vertical	140°	140°	140°
Scan Ratio	1/11	1/4	1/4
Refresh Rate	3840Hz	3840Hz	3840Hz
Gray Scale	14bit	14bit	14bit
Frame Material	Aluminium Alloy	Aluminium Alloy	Magnesium Alloy
Processing Platform	Brompton / Nova	Brompton / Megapixel / Evision	Brompton / Megapixel / Evision
Operational Temp / Humidity	-20°~45°C, 10~90%RH -4°~113°F, 10~90%RH	-20°-45°C, 10-90%RH -4°-113°F, 10-90%RH	-20°-45°C, 10-90%RH -4°-113°F, 10-90%RH
Storage Temp / Humidity	-40°~60°C, 10~90%RH -40°~140°F, 10~90%RH	-40°~60°C, 10~90%RH -40°~140°F, 10~90%RH	-40°-60°C, 10-90%RH -40°-140°F, 10-90%RH
IP Rating	Indoor	Indoor	Outdoor
Certifications	CE, ETL, FCC	CE, ETL, FCC	CE, ETL, FCC

*Note: The Specifications are for reference, actual values may vary.

1. The max. hanging amount is only valid when the ROE Visual hanging bar and complementary accessories are used and in an indoor situation, safety factor is 8. No climbing is allowed.

